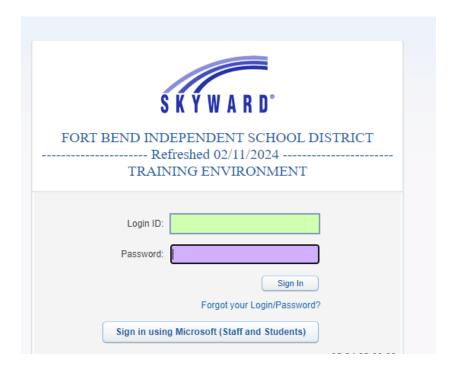
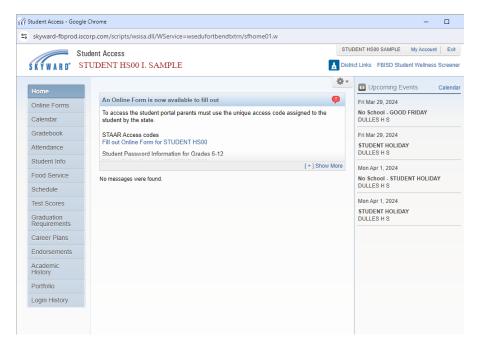
Tips/Steps for REGISTRATION FACE TO FACE Summer School for Original Credit To be held at Austin HS

The process for taking classes for original credit in the face to face format during Summer 2025 involves three steps. Students who wish to take **Health, PE, or Professional Communications** (the courses offered in Face to Face format for summer 2024) should complete the following steps.

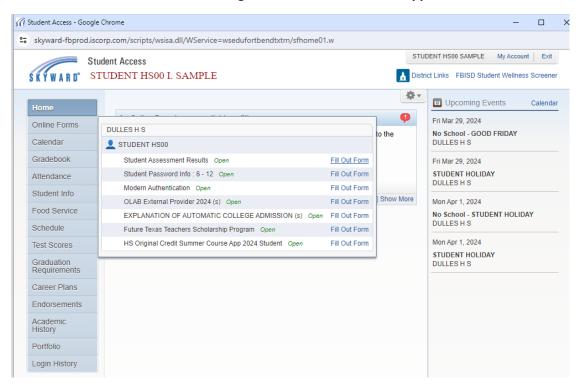
- A. Complete the registration form in Skyward according to the instructions in this tip sheet.
- B. Wait for the campus Counselor and Registrar to enroll you into the course.
- C. Check back in RevTrak periodically once step B is completed, you will be able to pay in Skyward Family Access/RevTrak. You will not receive any notification of part B being completed, which is why checking back is required. Nonpayment for courses will result in the student's registration being dropped.
- 1. Login to Skyward



2. Click Online Forms on the Left

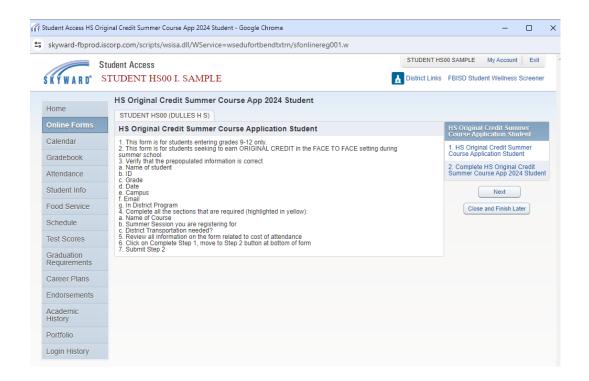


3. Click Fill Out Form next to HS Original Credit Summer Cours App 2025 Student

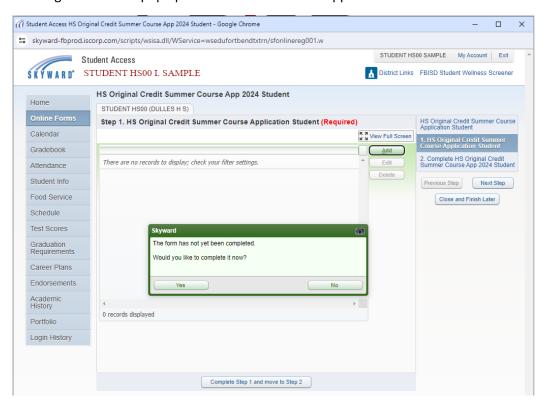


(NOTE: registration forms for Summer OLab and External providers are DIFFERENT than this Face to Face form. If you are intending to register for OLab or External providers, please do not use this Face to Face form).

- 4. Read the General information on this form,
- 5. In the box on the right, click on 1. HS Original Credit Summer Course Application Student



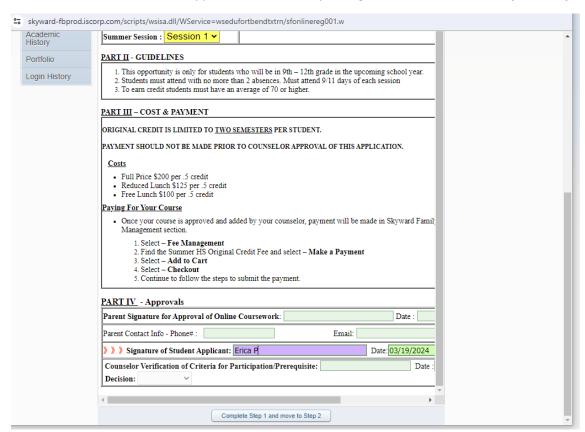
6. A green box will pop up. Click Yes to fill out the Application for Summer School



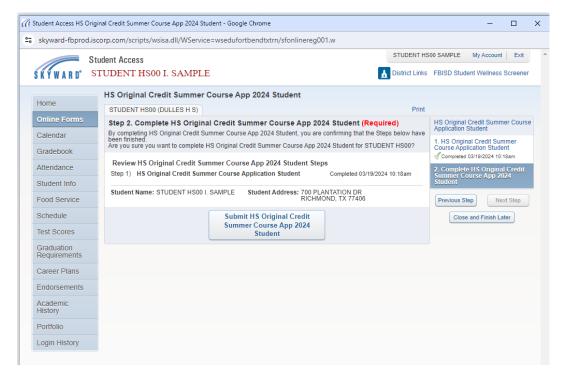
7. The application opens. Fill in the requested information (yellow boxes). Be sure to indicate if you need district bus transportation. You MUST request transportation, if needed, at time of registration.



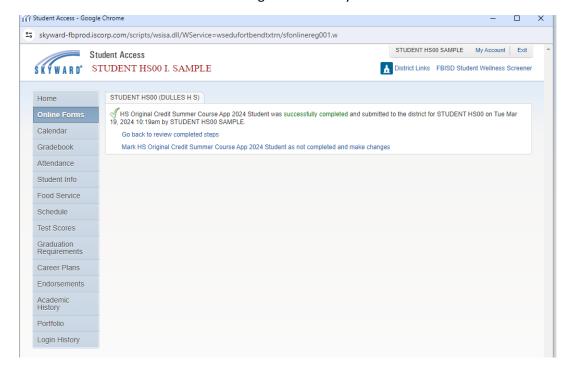
8. SCROLL to bottom of the application and enter your signature/name. Click complete Step 1 and move to Step 2



9. Finalize registration by clicking **Submit HS Original Credit Summer Course App** at the bottom of the page.



10. Final Screen—Verifies successful registration in Skyward.



11. NEXT STEPS: The counselor will receive notification of your application; you do not need to do anything further. You DO need to check back in Rev Track daily to pay for the course once your registration is approved. Your counselor will not phone each student. Please log back into Skyward Family Access/RevTrak a couple of days after submission of your registration form to receive the go ahead to pay.